

[1~3]보기에서 알맞은 말을 골라 대화를 완성하십시오.

[10점]

- 1 Hello, I'd like to 1. _____
to Mr. Kim.
Who's _____, please?
This is Steve.
I'm afraid he is on a business trip.
Can I _____ a message?
Yes, please tell him I called.

<보 기>

calling, speak, take

[10점]

- 2 Hello, I'd like to _____ to Mr. Kim.
Who's 2. _____, please?
This is Steve.
I'm afraid he is on a business trip.
Can I _____ a message?
Yes, please tell him I called.

<보 기>

calling, speak, take

[10점]

- 3 Hello, I'd like to _____ to Mr. Kim.
Who's _____, please?
This is Steve.
I'm afraid he is on a business trip.
Can I 3. _____ a message?
Yes, please tell him I called.

<보 기>

calling, speak, take

[4~5]다음 대화를 듣고 물음에 답하십시오.



[10점]

4 책들은 어디에 있는지 고르시오.

- ① 탁자 아래 ② 탁자 옆에
③ 탁자 위에 ④ 탁자 뒤에

[10점]

5 가방은 어디에 있는지 고르시오.

- ① 탁자 아래 ② 탁자 옆에
③ 탁자 위에 ④ 탁자 앞에

[10점]

6 다음 대화를 듣고 여자가 찾는 물건을 고르시오.



- ① 모자 ② 달력 ③ 시계 ④ 책

[7~8]보기에서 알맞은 말을 골라 지도에 맞게 대화를 완성하십시오.

[10점]

7 A: Excuse me. How can I get to the book store?

B: Go straight two blocks and 7.

_____.

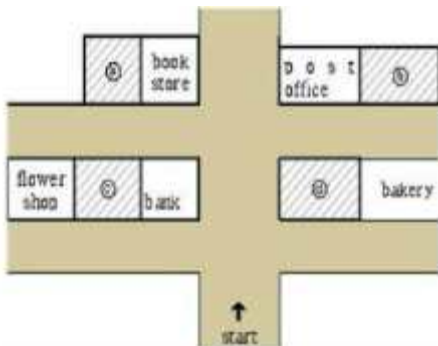
It's _____ You can't miss it.

A: Thank you.

B: You're welcome.

<보 기>

on your left across from
turn left turn right on your right



[10점]

8 A: Excuse me. How can I get to the book store?

B: Go straight two blocks and _____.

It's 8. _____

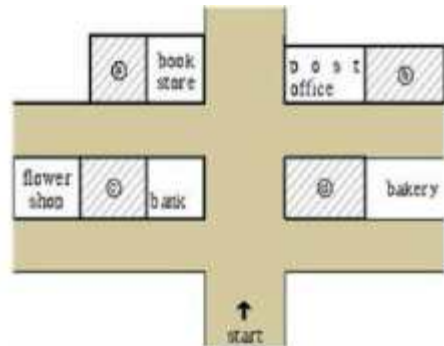
You can't miss it.

A: Thank you.

B: You're welcome.

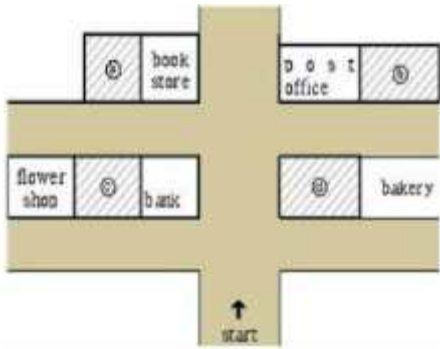
<보 기>

on your left across from
turn left turn right on your right



[10점]

9 대화를 듣고 지도에서 남자가 찾는 장소를 찾으시오.



- ① a ② b ③ c ④ d

[10점]

10 대화에서 남자가 찾는 장소를 지도에서 찾으시오.

M: Excuse me. Can you tell me where a Korean restaurant is?

W: Sure. Go straight one block and turn left.

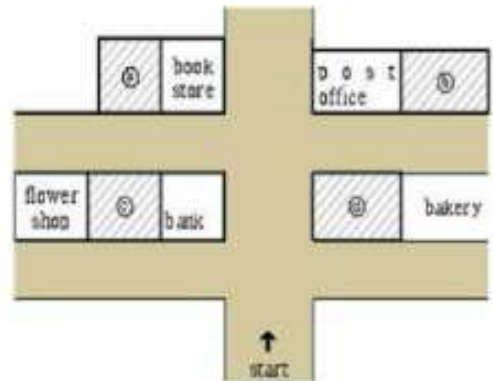
M: Go straight one block and turn left. Yes.

W: It's between a bank and a flower shop.

M: Between a bank and a flower shop?

W: Yes. You can't miss it.

M: Thank you.



- ① a ② b ③ c ④ d